# **MULTITASKS**

# MTH

# FAE multi-function head for tractors from 300 to 500 hp.

The top-of-the-range FAE multi-function machine enabling milling of rock slabs, crushing of stones, milling of asphalt and ground stabilization, with a maximum operating depth of 50 cm. The gear transmission enables operation with constantly optimal levels of torque and power. The variablegeometry crushing chamber guarantees excellent

results in terms of breaking down material. The volume of the chamber increases based on depth with a reduction in fuel consumption and an increase in operating speed. The Hardox® wear-resistant counter blade and grid on the rear hood guarantee the desired granulometry of material processed.



# **Kinematics**

for the adjustable frame, allows a perfect synchronization of the rotor when penetrating the soil



# **Bolt-on extensions**

allow to perfectly cover the working width of the machine, easy to change



## Cooling system

guarantees high performance in all working conditions

#### Internal replaceable protections


to allow using the machine in extreme conditions



## **MAIN OPTIONS**




**Extended 3 point linkage** 



**Bolt-on chain's protection** plates



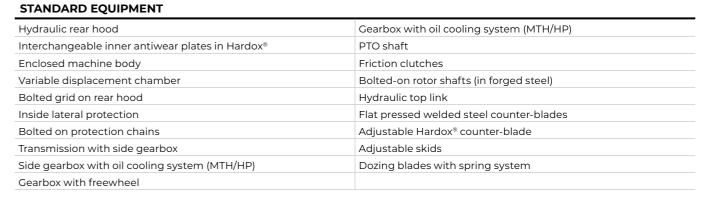
Multiple tooth options



The Water Spray System (High Flow & FCS) has the dual function of cooling and mixing







## **OPTIONS**

Hydraulic front hood	Multiple tooth options	
Extended 3 point linkage	Water spray system WSS High Flow	
Centralized greasing hub	FCS full control system	

MODEL		MTH-225	MTH-250	MTH/HP-225	MTH/HP-250
	Tractor (hp)	300-400	300-400	360-500	360-500
	PTO (rpm)	1000	1000	1000	1000
	Working width (mm)	2320	2560	2320	2560
	Total width (mm)	2901	3141	2901	3141
	Weight (Kg)	7900	8150	8100	8325
ROTOR G/3	Rotor diameter (mm)	1115	1115	1115	1115
	Working depth (mm) (Max. 1-Max. 2)	320-500	320-500	320-500	320-500
	No. teeth type G/3+STC/3/FP+STC/FP	116+4+4	132+4+4	116+4+4	132+4+4
ROTOR R (optional)	Rotor diameter (mm)	1065	1065	1065	1065
	Working depth (mm) (Max. 1-Max. 2)	340-500	340-500	340-500	340-500
	No. teeth type R/65+R/65/HD+STC/3/FP+STC/FP	160+24+6+6	180+24+6+6	160+24+6+6	180+24+6+6

Max. 1: with rotor only Max. 2: maximum depth (maximum working depth depending on ground conditions). rmation refers to the machine equipped as standard. The technical data in this catalogue may be altered without prior notice.

**ROTOR** TYPE G

**ROTOR** TYPE R









**ADAPTOR G/3 WITH** 



PICK R/65/HD **ADAPTOR R/65** WITH PICK R/44



TOOTH STC/FP (side scraper)



TOOTH STC/3/FP PICK R/65/HD (side scraper)

